## FY2023 Year-End Projections



## **FY23 Budget Overview**

**\$408.9** million

budgeted expenditures

**\$386.0** million

budgeted revenues (excluding appropriated fund balance)

**\$22.9** million

appropriated fund balance

(includes FY22 capital transfer and encumbrance rollovers)

Note: FY2023 amended budget as of April 17, 2023.

## FY23 General Fund Projection

Revenue by Type

**\$386.0** million

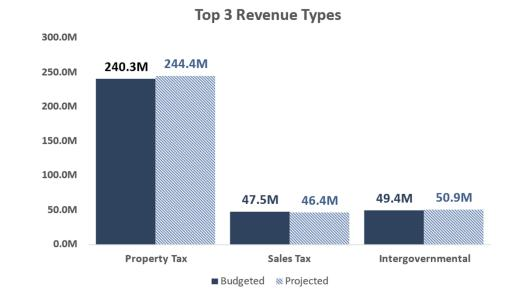
budgeted revenues

(excluding appropriated fund balance and capital fund transfer)

\$390.9 million projected revenues

101.3%

projected revenues of budget (excluding appropriated fund balance)



Note: FY2023 amended budget as of April 17, 2023.

## FY23 General Fund Projection

Expenditures by Type

**\$408.9** million

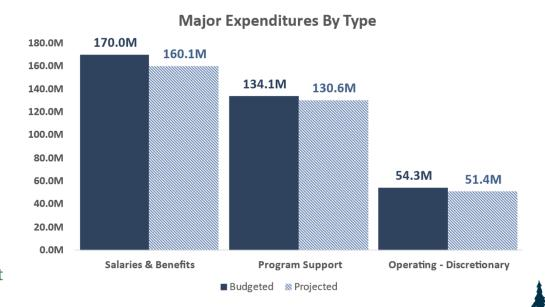
budgeted expenditures

**\$390.2** million

projected expenditures

95.4%

projected expenditures of budget



Note: FY2023 amended budget as of April 17, 2023.

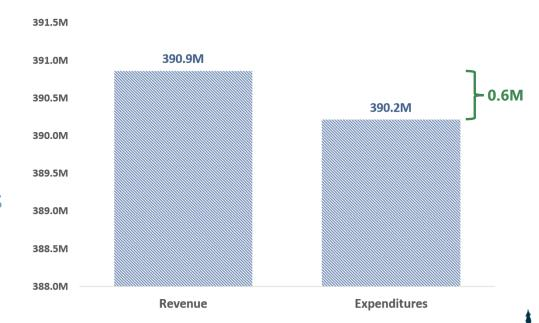


**\$390.9** million projected revenues

**\$390.2** million projected expenditures

\$0.6 million

Contribution towards fund balance



Note: FY2023 amended budget as of April 17, 2023. Projection based on actuals through March 31, 2023. Totals may not add up due to rounding.